Clutch Purse by Margaret Huynh

© 2006 Fourtwinsisters.com

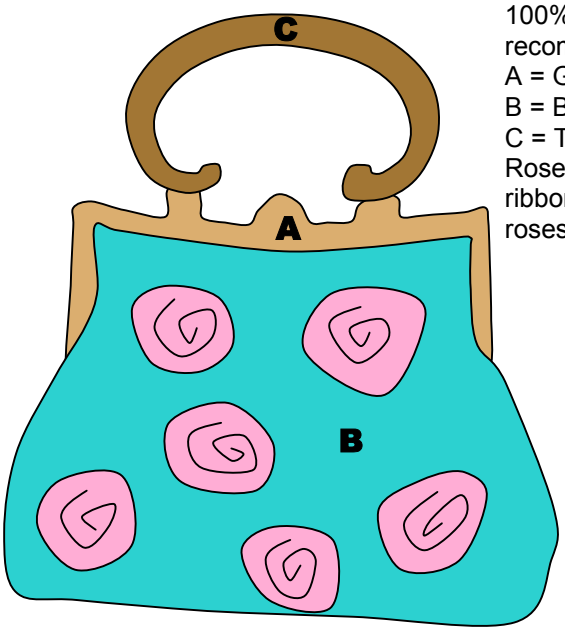

Materials:
100% cotton recommended.
A = Gold
B = Brown
C = Teal
Roses = pink ribbon or fabric roses.

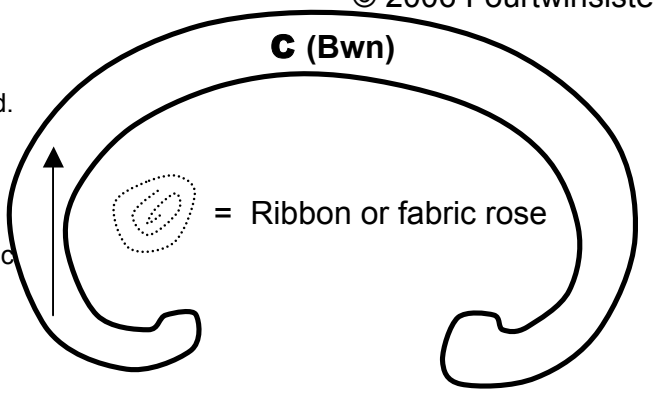

Finished product using fusible web appliqué

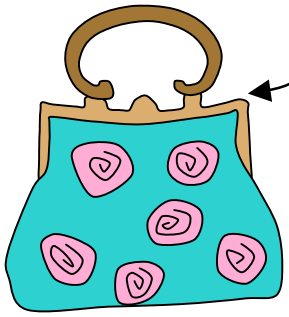

www.Fourtwinsisters.com

Instructions:
This pattern will work best with fusible web appliqué. Add seam allowances for regular appliqué, no allowances for fusible appliqué. Cut 1 of each piece. Loosely assemble pieces before appliqué. Grey dotted lines indicate pieces that go on top. Place pieces in order alphabetically (A, B, C, etc). Roses = ribbon or fabric.

Important tip: To help in placement of pieces, cut out the paper pieces and tape them together using the grey dotted lines as guides. Lay this full-size paper template face down on the background fabric and trace lightly around the exterior with a pencil or washable fabric marker. Loosely assemble pieces so they fit inside the marking for more accuracy.

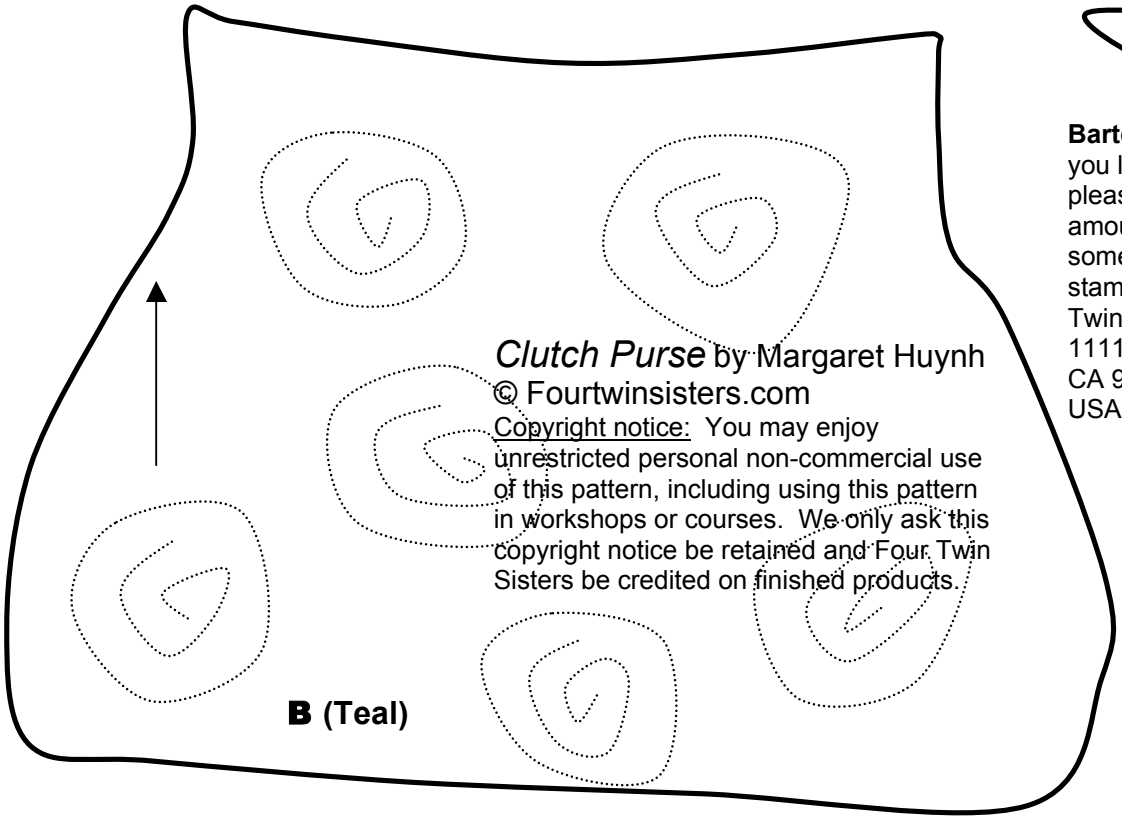

Barter Pattern: If you like this pattern please send a small amount of fabric or some used postage stamps to: Four Twin Sisters PO Box 111104 Campbell CA 95011-1104 USA

For more free patterns visit our website: www.fourtwinsisters.com